

Warewashing green&clean Hood Type dishwasher, single skin manual hood80r/h with Energy Saving Device

ITEM #	
MODEL #	
NAME #	
SIS #	
AIA#	



504296 (EHT8E)

Hood Type Dishwasher, with single skin manual hood, atmospheric boiler, built-in rinse aid dispenser,ESD, 80r/

Short Form Specification

Item No.

304 Stainless steel construction to include single skin hood, external, front and side panels, wash tank, tank filter plus wash and rinse arms. Uses 2 liters of clean water per final rinse cycle. 84°C rinse temperature and pressure guaranteed by built in atmospheric boiler and built in rinse booster pump. Unit to feature "WASH SAFE CONTROL" led light. Green light will indicate that all items washed have been properly rinsed. Energy Saving Device recovers the heat inside the machine to heat-up the incoming water to the boiler. Washing performance is guaranteed by a powerful 0.8 kW wash pump and upper and lower stainless steel revolving washing spray arms. The unit shall include rinse aid dispenser pump and is equipped with flexible fill hoses. Convertible from straight to corner operation and delivered on height-adjustable feet.

Main Features

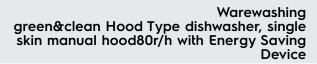
- NSF/ANSI 3 and DIN 10512 compliant.
- Maximum capacity per hour of 80 racks or 1.440 dishes (High productivity mode) easy to switch to 63 racks or 1.134 dishes (NSF/ANSI 3 mode) by pressing a button.
- 45/84/150 seconds cycles (High productivity mode); 57/84/150 seconds cycles (NSF/ANSI 3 mode).
- Built-in atmospheric boiler sized to raise incoming water to a minimum of minimum 84 °C for sanitizing rinse. No external booster is required. Constant temperature of 84 °C throughout the rinsing cycle regardless of the network's water pressure.
- Unique temperature interlock guarantees required temperatures in both the wash and final rinse in case of emergency cold water feeding.
- Incorporated Soft Start feature to offer additional protection to more delicate items.
- Slanted wash arms to avoid detergent-filled wash water dropping on clean dishes after the rinsing phase, thus guaranteeing ideal washing results.
- Cycle may be interrupted at any time by lifting the hood.
- Automatic self-cleaning cycle and self-draining vertical wash pump and boiler to avoid bacteria proliferation.
- State-of-the-art electronic controls with built-in programming, self-diagnostics for serviceability and automatic interior self-cleaning cycle.
- Built-in rinse aid dispenser with automatic initial and continuous cycle loading for perfect result while minimizing service and maintenance needs.
- Boiler power setting from control panel to facilitate technician's operation when reducing total installed power, thus avoiding the need of machine opening.
- Three phase electrical connection, convertible to single phase on-site.
- IP25 protection against water jets, solid objects and small animals (larger than 6 mm).
- Green light of "WASH SAFE CONTROL" confirms that items have been rinsed properly.

Construction

- Heavy duty Stainless steel construction. Internal cavity as well as exterior panels are in 304 series Stainless steel.
- Pressed tank in front position to facilitate cleaning.
- Single skin hood supported by 3 springs to ensure smooth movement and guarantee operator safety.
- Specially designed Stainless steel wash/rinse arms and nozzles provide superior cleaning action.
- Revolving interchangeable Stainless steel wash/ rinse arms above and below the rack, screw out for simple clean up.
- Pre-arranged for on-site HACCP implementation and Energy Management device.
- Element protection from dry fire and low water.

Sustainability







• Requires only 2 liters of water per washing cycle thus ensuring low energy, water, detergent and rinse aid consumption.



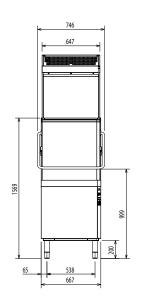
Included Accessories

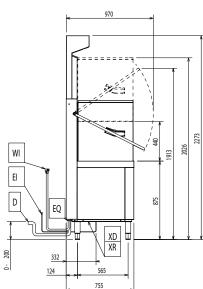
2 of Yellow cutlery container
 1 of Basket for 18 dinner plates - yellow PNC 867002

Optional Accessories

Optional Accessories		
 Kit 8 plastic boxes for cutlery - yellow 	PNC 780068	
 12lt external manual water softener 	PNC 860412	
 8lt external automatic water softener 	PNC 860413	
 20lt external manual water softener 	PNC 860430	
 Connectivity kit for Double Skin Hood Type Dishwashers (ECAP) 	PNC 864007	
Stainless steel inlet hose kit	PNC 864016	
Filter for partial demineralization	PNC 864017	
Kit to measure total and partial water hardness	PNC 864050	
Yellow cutlery container	PNC 864242	
CLEAR BLUE Filtering System kit for	PNC 864329	_
single skin hood type	1140 004327	_
Drain pump kit for single skin hood type	PNC 864346	
Filter for total demineralization	PNC 864367	
Detergent dispenser kit for hood type	PNC 864369	
- · · · · · · · · · · · · · · · · · · ·	PNC 864374	
 Front control panel for single skin hood type dishwasher 		
 External reverse osmosis filter for single tank Dishwashers with 	PNC 864388	
atmosphere boiler and Ovens		_
 Deliming device kit for Hood Type (drain pump included) 	PNC 864391	
 Pressure reducer for single tank dishwasher 	PNC 864461	
 Kit of rack and support to wash fryer basket 	PNC 864463	
Kit of 100mm feet for Hood Type Dishwasher	PNC 864464	
 Connecting kit for duet manual hood type dishwasher 	PNC 865264	
Feet for Hood type dishwashers - marine	PNC 865492	
Extra heavy rack support for hood type dishwasher	PNC 865493	
Kit 4 plastic boxes for cutlery - yellow	PNC 865574	
	PNC 866743	
Basket for 6 trays 530x370 mm - red		_
Basket for 12 soup bowls - green	PNC 867000	
 Basket for 18 dinner plates - yellow 	PNC 867002	
 Basket for 48 small cups or 24 cups - blue 	PNC 867007	
Basket for bulk cutlery-capacity: 100 pieces - brown	PNC 867009	
 Cover rack for small and light items (500x500 baskets) 	PNC 867016	
Baskets for 25 tilted glasses (h 120 mm - diam 80 mm) - blue	PNC 867021	
Basket for 16 vertical glasses (h 70 mm - diam 100 mm) - blue	PNC 867023	
Basket semi-professional	PNC 867024	
500x500x190mm	DNC 9470/0	П
 Baskets for 16 tilted glasses (h 220 mm - diam 100 mm) - blue 	FINC 00/U4U	_







CWI1 = Cold Water inlet 1 (cleaning)

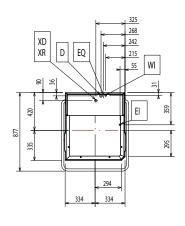
Drain

FΙ Electrical inlet (power)

EO **Electrical Outlet** Vents

Water inlet

ΧR Rinse aid connection



Front **Electric**

Supply voltage:

504296 (EHT8E) 400 V/3N ph/50 Hz Convertible to: 230V 1N~; 230V 3~

Default Installed Power: 9.9 kW

Boiler Heating Elements

9 kW Power: 3 kW Tank heating elements: 0.8 kW Wash pump size:

Water:

Side

Drain line size: 20.5mm Inlet water supply pressure: 0.5-7 bar Boiler Capacity (It): 12 Tank Capacity (It): 24

Key Information:

N° of cycles:

Duration cycle:* 45/84/150 sec.

Duration cycle - NSF/ANSI

57/84/150 sec. 3 compliant:

Racks per hour:* 80

Racks per hour - NSF/ANSI 63 3 compliant: 1440 Dishes per hour:*

Dishes per hour - NSF/ANSI

3 compliant: 1134 Wash temperature: 55 °C

Wash temperature - NSF/

75 °C ANSI 3 compliant: Rinse temperature: 84 °C External dimensions, Width: 746 mm External dimensions, Depth: 755 mm External dimensions, Height: 2273 mm Net weight: 150 kg

Shipping weight: 119 kg Shipping weight (ESD): 35 kg Shipping volume: 1.26 m³ Shipping volume (ESD): 0.33 m³

Packaging size

930x790x1720 mm (WxDxH):

Packaging size ESD

(WxDxH): 740x930x480 mm productivity guaranteed at any supply temperature

allowed in the range above. To ensure full energy recovery, an extra 11 seconds is required.

Air Emission:

Top

Air Flow: 28 m³/h 26 - 29 °C Air temperature: Air humidity: 55% Latent heat: 350 W Sensible heat: 1490 W

Sustainability

Water supply temperature*: 10-20 °C

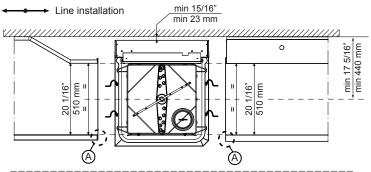
Water consumption per

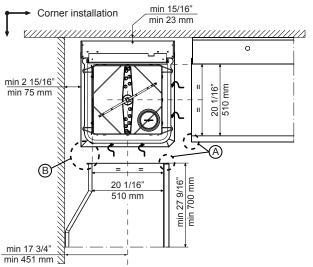
cycle (It):

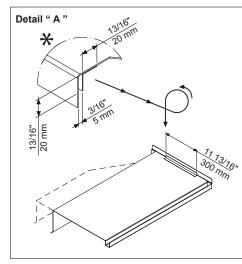
Noise level: <68 dBA

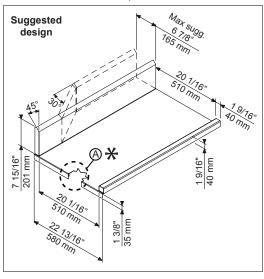


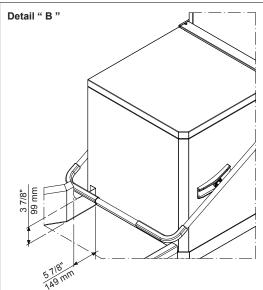
Recommended table connection











All tables must be connected to the dishwashing units according to local regulations and industry standards which may differ from the recommendations herein suggested. Electrolux Professional is not liable for any failure in complying with local design standards.

Doc Nr: 59566BF00









